Continuous level measurement - Ultrasonic controllers

SITRANS LUT400 series

Overview



The SITRANS LUT400 series controllers are compact, single point, long-range ultrasonic controllers for continuous level or volume measurement of liquids, slurries, solids, and high accuracy monitoring of open channel flow.

Benefits

- Small 1/2 DIN enclosure [144 h x 144 d x 146 w mm (5.7 x 5.7 x 5.75 inch)] with standard universal mounting bracket for wall, pipe, and DIN rail, plus an optional panel mount
- Easy to use HMI display with local four-button programming, menu-driven parameters, and Wizard support for key applications
- English, German, French, Spanish, Chinese, Italian, Portuguese, and Russian texts on the HMI.
- Level, Volume, OCM Flow monitoring
- Three relays combined with a suite of pump, alarm, and relay control features
- HART Communications
- EDDs for SIMATIC PDM, AMS Device Manager, and Field Communicator 375/475, plus DTMs for FDTs (Field Device Tools)
- Web browser for local programming from an intuitive webbased interface
- Two discrete inputs for backup level override and pump interlock functions
- Echo profile and trend views from the local display
- Patented digital receiver for improved performance in electrically noisy applications (close proximity to VSDs)
- Real time clock with daylight savings time, supporting an integrated datalogger and energy saving algorithms for minimizing pump operation during high cost energy periods
- Removable terminal blocks for ease of wiring
- MCERTS Certified for Open Channel Flow

Application

The SITRANS LUT400 comes in three different models, depending on the application, level of performance and functionality required:

- SITRANS LUT420 Level Controller: Level or volume measurement of liquids, slurries, and solids, as well as basic pump control functions, and basic data logging capability
- SITRANS LUT430 Level, Pump and Flow Controller: Includes all features of the LUT420 plus a full suite of advanced pump control and alarm functionality, open channel flow monitoring, and basic flow data logging capability
- SITRANS LUT440 High Accuracy OCM: Our most featured, highest accuracy model. Includes all features of the LUT430, plus the industry's best accuracy (± 1 mm within 3 m), full suite of advanced control functionality, and enhanced flow logging capability
- Key Applications: wet wells, reservoirs, flumes/weirs, chemical storage, liquid storage, hoppers, crusher bins, dry solids storage

Continuous level measurement - Ultrasonic controllers

SITRANS LUT400 series

Technical specifications

Mode of Operation	Ultrasonic level, volume, pump, and open channel flow
Measuring range	0.3 60 m (1 196 ft), transducer dependent
Input	
Discrete	0 50 V DC switching level Logical 0 \leq 10 V DC Logical 1 = 10 50 V DC Max. 3 mA
Output	
Transducer frequency	10 52 kHz
Ultrasonic transducer	Compatible transducers: All Echo- Max and ST-H series transducers
Relays	1 SPDT Form C, NO or NC relay, rated 1A at 250 V AC, non-inductive and 3A at 30 V DC 2 SPST Form A, NO relays, rated 5A at 250 V AC, non-inductive and 3 A at 30 V DC
mA output	4 20 mA, isolated
Max. load	600 Ω max. in ACTIVE mode, 750 Ω max. in PASSIVE mode
Resolution	0.1 % of range
Accuracy	
Error in measurement	Standard operation: ± 1 mm (0.04 inch) plus 0.17 % of measured distance High accuracy OCM: ± 1 mm
	(0.04 inch), within 3 m (9.84 ft) range
Resolution	
Resolution Temperature compensation	 (0.04 inch), within 3 m (9.84 ft) range Standard operation: 0.1 % of range or 2 mm (0.08 inch), whichever is greater High accuracy OCM: 0.6 mm
	O.04 inch), within 3 m (9.84 ft) range Standard operation: 0.1 % of range or 2 mm (0.08 inch), whichever is greater High accuracy OCM: 0.6 mm (0.02 inch), within 3 m (9.84 ft) range -40 +150 °C (-40 +300 °F) Integral temperature sensor in transducer External TS-3 temperature sensor (optional) Programmable fixed temperature
Temperature compensation	O.04 inch), within 3 m (9.84 ft) range Standard operation: 0.1 % of range or 2 mm (0.08 inch), whichever is greater High accuracy OCM: 0.6 mm (0.02 inch), within 3 m (9.84 ft) range -40 +150 °C (-40 +300 °F) Integral temperature sensor in transducer External TS-3 temperature sensor (optional) Programmable fixed temperature
Temperature compensation Rated operating conditions Installation conditions Location	(0.04 inch), within 3 m (9.84 ft) range • Standard operation: 0.1 % of range or 2 mm (0.08 inch), whichever is greater • High accuracy OCM: 0.6 mm (0.02 inch), within 3 m (9.84 ft) range • -40 +150 °C (-40 +300 °F) • Integral temperature sensor in transducer • External TS-3 temperature sensor (optional) • Programmable fixed temperature values
Rated operating conditions Installation conditions • Location • Installation category	(0.04 inch), within 3 m (9.84 ft) range Standard operation: 0.1 % of range or 2 mm (0.08 inch), whichever is greater High accuracy OCM: 0.6 mm (0.02 inch), within 3 m (9.84 ft) range -40 +150 °C (-40 +300 °F) Integral temperature sensor in transducer External TS-3 temperature sensor (optional) Programmable fixed temperature values
Temperature compensation Rated operating conditions Installation conditions Location	(0.04 inch), within 3 m (9.84 ft) range • Standard operation: 0.1 % of range or 2 mm (0.08 inch), whichever is greater • High accuracy OCM: 0.6 mm (0.02 inch), within 3 m (9.84 ft) range • -40 +150 °C (-40 +300 °F) • Integral temperature sensor in transducer • External TS-3 temperature sensor (optional) • Programmable fixed temperature values

Design		
Weight		
Enclosure with display lid	1.3 kg (2.87 lb)	
Enclosure with blank lid	1.2 kg (2.65 lb)	
Material (enclosure)	Polycarbonate	
Degree of protection • Enclosure with display or blank lid • Enclosure with blank lid and knockout removed	IP65/Type 4X/NEMA 4X IP20	
Remote display lid	IP65/Type 3/NEMA 3	
Cable		
Transducer and mA output signal	Transducer, mA output: copper conductors, twisted, with foil shield/drain wire, 300 V 0.5 0.75 mm² (22 18 AWG) Relay/power to be copper conductors per local requirements to meet 250 V 5 A contact rating	
Max. separation between transducer and transceiver	365 m (1 200 ft)	
Displays and controls	60 x 40 mm (2.36 x 1.57 inch) removable LCD, 240 x 160 pixels resolution, operational up to 5 m from enclosure base	
Programming		
Primary Secondary	4 Local push buttons PC running SIMATIC PDM PC running Emerson AMS Device Manager PC running a web browser PC running a Field Device Tool (FDT) Field Communicator 375/475 (FC375/FC475)	
Memory	512 kB flash EPROM1.5 MB flash for data logging	
Power supply		
AC version	100 230 V AC ± 15 %, 50/60 Hz, 36 VA Fuse: 5 x 20 mm, Slow Blow, 0.25 A, 250 V	
DC version	10 32 V DC, 10 W Fuse: 5 x 20 mm, Slow Blow, 1.6 A, 125 V	
Certificates and approvals		
General	CSA _{US/C} , CE, FM, UL listed, RCM, MCERTS certified for Open Channel Flow	
Hazardous • Non-incendive (Canada)	CSA Class I, Div. 2, Groups A, B, C, D; Class II, Div. 2, Groups F, G; Class III	
Shipping	Lloyd's Register, ABS	
Communication	HART 7.0, USB	

Continuous level measurement - Ultrasonic controllers

SITRANS LUT400 series

		SITRANS LUT420	SITRANS LUT430	SITRANS LUT440
Category	Feature	Level Controller	Level, pump and flow controller	High accuracy OCM controller
Operations	Level, space, and distance measurement	✓	✓	✓
	Open channel flow measurement		✓	✓
	Volume conversion	✓	✓	✓
Specifications	Compatible with EchoMax and ST-H transducers	✓	✓	✓
	Standard accuracy: ± 1 mm + 0.17 % of measured distance	✓	✓	✓
	High accuracy: ± 1 mm within 3 meters			✓
	Mounting options: wall or panel, pipe, DIN-rail	✓	✓	✓
Data logging and	HART communications	✓	✓	✓
communications	4 20 mA output (active and passive)	✓	✓	✓
	Integrated datalogger for measurement value and alarms	✓	✓	✓
	Integrated datalogger for fixed rate flow logging		✓	✓
	Integrated datalogger for variable rate flow logging triggered by changes in flow condition			✓
	Daily data logging for maximum, minimum and average flow, daily totalized volume, and minimum and maximum temperature		~	~
Flow monitoring	High accuracy open channel flow measurement			✓
	9 digit daily and running flow totalizers		✓	✓
	High and low flowrate alarms		√	✓
	External totalizer and sampler control		✓	✓
	MCERTS Class 1 Certification			✓
	MCERTS Class 2 Certification		✓	
Pump control	Energy saving algorithms for pump control		✓	✓
	Wall cling reduction	✓	✓	✓
	Pump run-on functionality		✓	✓
	Pump start and power resumption delays		✓	✓
	Alternate duty pump routines	✓	✓	✓
	Fixed duty and service ratio pump routines		✓	✓
	Pumped volume totalizer		✓	✓
	Submergence detection	✓	✓	✓
	Discrete input pump interlocks		✓	✓
	Time to spill calculation		✓	✓

Continuous level measurement - Ultrasonic controllers

SITRANS LUT400 series

Compact ultrasonic level controllers for continuous short to long-range level or volume measurement o iquids, slurries, and solids. Both units include oasic relay functions for pumps, alarms, and other controls, plus onboard data logging. LUT430 offers additional advanced pump control and alarm functionality, open channel flow monitoring, and basic flow data logging capability. Functionality varies by model.	f		L50			
tion in the PIA Life Cycle Portal.						
Model SITRANS LUT420 - Level controller SITRANS LUT430 - Level, Pump & Flow controller	•	A				
Enclosure display options With display With remote panel mount display [Includes panel mount cable extension, 2.5 m (8.2 ft)] No display (blank lid provided) Note: Enclosure includes back-plate for wall and pipe mounting, and an integrated clip for DIN-rail mounting. DIN-rail mounting for standard TS35 x 7.5 and TS35 x 15 mm DIN-rail to EC 60715, EN 60715	•		A B			
Input voltage 100 230 V AC ± 15 % 10 32 V DC	•		1 2			
Cable inlet 3 cable inlets, cable glands not supplied 3 cable inlets, 3 M20 plastic cable glands supplied	• • b			1 2		
Number of measurement points Single point system (includes one transducer input one mA output, and one external temperature sensor input)	, •				1	
Communications and I/O HART, 2 discrete inputs, 3 relays	•					D
Approvals General purpose CE, FM, CSA _{US/C} , UL, RCM Hazardous locations CSA Class I, II, III, Div. 2, Groups A, B, C, D, F, G	•					A C

 We can offer shorter delivery times for configurations designated with the Quick Ship Symbol
 For details see page 10/11 in the appendix.

Order code
C11
Y15
N07
Article No.
A5E33329501
A5E35690863

Selection and Ordering data	Article No.
Accessories	
Tag, stainless steel, 12 x 45 mm (0.47 x 1.77 inch), one text line, suitable for enclosure	7ML1930-1AC
TS-3 Temperature Sensor - see TS-3 on page 4/181	7ML1813
Panel mount cable extension, 2.5 m (8.2 ft)	7ML1930-1GF
Qty 3 cable glands and retaining nuts	7ML1930-1GB
USB cable, 2 m (6.56 ft) - Standard USB-A to USB-mini B	7ML1930-1GD
Hart modem/USB (for use with a PC and SIMATIC PDM)	7MF4997-1DB
Sunshield, 304 stainless steel	7ML1930-1GE
SITRANS RD100, loop powered display - see Chapter 7	7ML5741
SITRANS RD200, universal input display with Modbus conversion - see Chapter 7	7ML5740
SITRANS RD300, dual line display with totalizer and linearization curve and Modbus conversion - see Chapter 7	7ML5744
SITRANS RD500 web, universal remote monitoring solution for instrumentation - see Chapter 7	7ML5750
Spare parts	
Panel mount retrofit kit (convert standard unit with display to panel mount version)	7ML1830-1PA
Terminal block replacement kit (5 piece kit with one of each removable terminal)	7ML1830-1PB
Wall/Pipe mount plate	7ML1830-1PC
Enclosure (include blank label)	7ML1830-1PD
SITRANS LUT400 Lid (with Display)	7ML1830-1PE
SITRANS LUT400 Lid (blank)	7ML1830-1PF
Fuse - AC (0.25 A, 250 V, Slow Blow)	7ML1830-1PG
Fuse - DC (1.6 A, 125 V, Slow Blow)	7ML1830-1PH
Panel mount gasket and fastener kit	7ML1830-1PK
DIN-rail clip	7ML1830-1PL

 We can offer shorter delivery times for configurations designated with the Quick Ship Symbol
 For details see page 10/11 in the appendix.

Continuous level measurement - Ultrasonic controllers

SITRANS LUT400 series

Selection and Ordering data	Article No.
SITRANS LUT440 The SITRANS LUT440 is the most accurate and featured model in the LUT400 series. It includes high accuracy open channel monitoring, relay functions for external samplers, totalizers, alarms, and enhanced data logging, as well as all pump and control functions available with other models in the LUT400 series.	7ML5050- 0 0 0
Click on the Article No. for the online configura- tion in the PIA Life Cycle Portal.	
Model SITRANS LUT440 - High accuracy Open Channel Monitor 1) Monitor 10	С
Enclosure display options With display With remote panel mount display [includes panel mount cable extension, 2.5 m (8.2 ft)] No display (blank lid provided) Note: Enclosure includes back-plate for wall and pipe mounting, and an integrated clip for DIN-rail mounting. DIN-rail mounting for standard TS35 x 7.5 and TS35 x 15 mm DIN-rail to IEC 60715, EN 60715	A B C
Input voltage 100 230 V AC ± 15 % 10 32 V DC ◆	1 2
Cable inlet 3 cable inlets, cable glands not supplied 3 cable inlets, 3 M20 plastic cable glands supplied •	1 2
Number of measurement points Single point system (includes one transducer input, one mA output, and one external temperature sensor input)	1
Communications and I/O HART, 2 discrete inputs, 3 relays	D
Approvals General purpose CE, FM, CSA _{US/C} , UL, RCM Hazardous locations CSA Class I, II, III, Div. 2, Groups A, B, C, D, F, G	A C

- 1) Compatible with all EchoMax Transducers. High accuracy OCM performance with the use of an XRS-5 transducer and TS-3 temperature sensor (each sold separately).
- We can offer shorter delivery times for configurations designated with the Quick Ship Symbol
 For details see page 10/11 in the appendix.

Selection and Ordering data	Order code
Further designs	
Please add "-Z" to Article No. and specify Order code(s).	
Manufacturer's test certificate M to DIN 55350, Part 18 and to ISO 9000	C11
Stainless steel tag [69 x 50 mm (2.71 x 1.97 inch)]: ● Measuring-point number/identification (max. 27 characters) specify in plain text	Y15
Namur NE43 failsafe setting - device preset to failsafe < 3.6 mA	N07
Operating Instructions	Article No.
English	A5E33329501
German	A5E35690863
Note: The Operating Instructions should be ordered as a separate line item on the order.	
All literature is available to download for free, in a range of languages, at http://www.siemens.com/processinstrumentation/documentation	

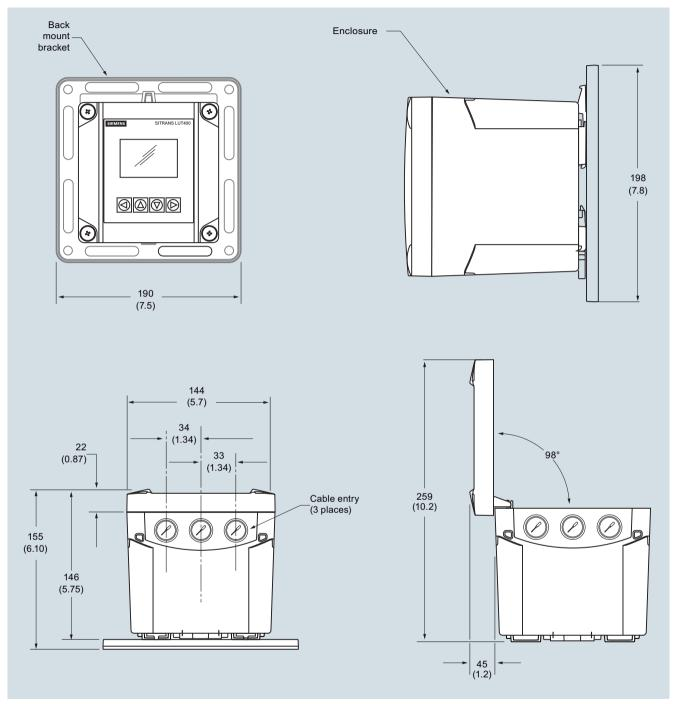
Selection and Ordering data	Article No.
Accessories	
Tag, stainless steel, 12 x 45 mm (0.47 x 1.77 inch), one text line, suitable for enclosure	7ML1930-1AC
TS-3 Temperature Sensor - see TS-3 on page 4/181	7ML1813
Panel mount cable extension 2.5 m (8.2 ft)	7ML1930-1GF
Qty 3 cable glands and retaining nuts	7ML1930-1GB
USB cable 2 m (6.56 ft) - Standard USB-A to USB-mini B	7ML1930-1GD
HART modem/USB (for use with PC and SIMATIC PDM)	7MF4997-1DB
Sunshield, 304 stainless steel	7ML1930-1GE
SITRANS RD100, loop powered display - see Chapter 7	7ML5741
SITRANS RD200, universal input display with Modbus conversion - see Chapter 7	7ML5740
SITRANS RD300, dual line display with totalizer and linearization curve and Modbus conversion - see Chapter 7	7ML5744
SITRANS RD500 web, universal remote monitoring solution for instrumentation - see Chapter 7	7ML5750
Spare parts	
Panel mount retrofit kit (convert standard unit with display to panel mount version)	7ML1830-1PA
Terminal block replacement kit (5 piece kit with one of each removable terminal)	7ML1830-1PB
Wall/Pipe mount plate	7ML1830-1PC
Enclosure (include blank label)	7ML1830-1PD
SITRANS LUT400 Lid (with Display)	7ML1830-1PE
SITRANS LUT400 Lid (blank)	7ML1830-1PF
Fuse - AC (0.25 A, 250 V, Slow Blow)	7ML1830-1PG
Fuse - DC (1.6 A, 125 V, Slow Blow)	7ML1830-1PH
Panel mount gasket and fastener kit	7ML1830-1PK
DIN-rail clip	7ML1830-1PL

 We can offer shorter delivery times for configurations designated with the Quick Ship Symbol
 For details see page 10/11 in the appendix

Continuous level measurement - Ultrasonic controllers

SITRANS LUT400 series

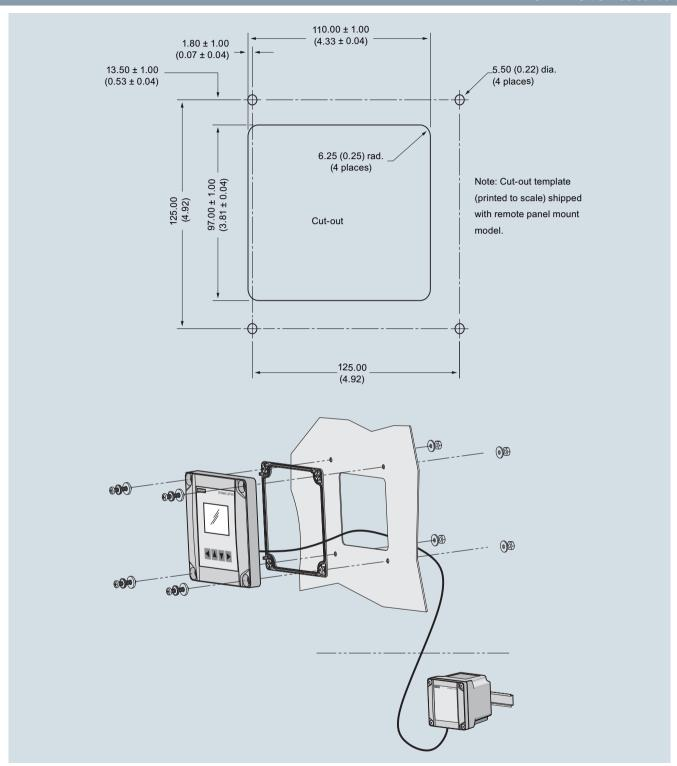
Dimensional drawings



SITRANS LUT400, dimensions in mm (inch)

Continuous level measurement - Ultrasonic controllers

SITRANS LUT400 series

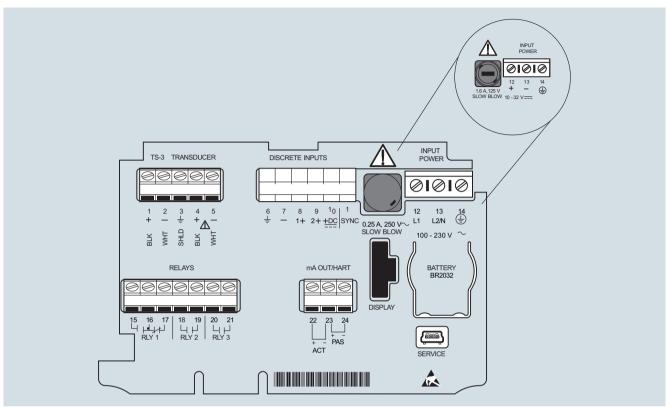


SITRANS LUT400, dimensions in mm (inch)

Continuous level measurement - Ultrasonic controllers

SITRANS LUT400 series

Schematics



SITRANS LUT400 connections